

Gaming Keyboard
AB-KB-K04

Important Safety Instructions



Read these instructions carefully and retain them for future use. If this product is passed to a third party, then these instructions must be included.

A DANGE

Keep any packaging materials away from children and pets -these materials are a potential source of danger, e.g. suffocation!

- Protect the product from extreme temperatures, hot surfaces, open flames, direct sunlight, water, high humidity,moisture, strong jolts, flammable gases,vapors and solvents.
- Do not insert any foreign objects inside the casing.
- Do not bend or kink the cable.
- ▶ This product is intended to be used in dry areas only.

Package Content

- Wired Gaming Keyboard
- Wired Gailling Reyboard
 Hand support
- Key puller

Lighting Mode

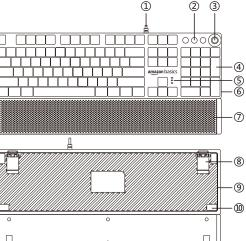
User Manual

Explanation of Symbols

Direct current (DC)

USB plug

Product Diagran



2.Mode key

6.Metal panel7.Magnetic suction hand support

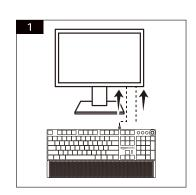
3.Light effect / volume knob 8.Bracket
4.Two color key cap 9.Bottom cover

5.Indicator light 9.Bottom cov

Keyboard Usage

1.USB Cable

1. Connect the USB plugs of the keyboard to the compatible USB ports of the computer (Fig. 1).



2. Unfold the feet for a clearer visibility of the keys (Fig. 2).



Product Features



- ▶ The knob is designed in dual-mode mode, lighting mode and multimedia mode. Default mode is lighting mode.
- ▶ Switch mode: Press and hold for 3 seconds to switch the mode.
- Multimedia mode: The knob light is off;

Lighting mode: The knob light is on.

amazon basics

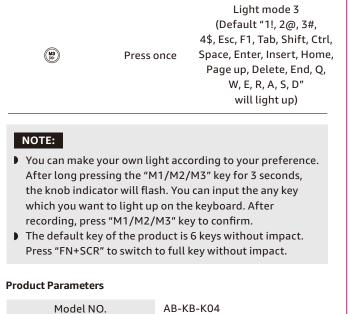
amazon.in/basics

V01-04/24

FN+ESC Restore the factory default value in 1~2 seconds Multimedia Mode

Action	Function
Press once	Mute
Rotate knob up	Decrease volume
Rotate knob down	Increase volume
Press once	Previous Song
Press once	Play / Pause
Press once	Next Song
	Press once Rotate knob up Rotate knob down Press once Press once

Button	Action	Function
	Press once	Switch light effect
	Rotate knob up	Decrease brightness
	Rotate knob down	Increase brightness
	Press once	Light mode 1 (Default "1!, 2@, 3#, 4\$, 5%, Tab, Ctrl, Shift, Alt, Q, W, E, T, A S, D, F, Z, C, V, B, M" will light up)
(M2)	Press once	Light mode 2 (Default "1!, 2@, 3#, 4\$, 5%, 6^, Esc, Space Tab, Q,W, E, R, Y, A, S, D, F, G, H, C, B, M" will light up)

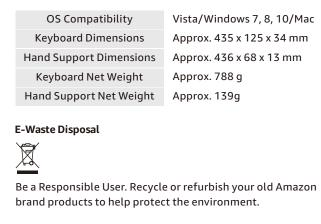


5V == 250mA

50 million times

Rated Voltage

Key Lifetime



The crossed-out bin symbol on this product or its packaging signifies that this product should be discarded separately from ordinary household waste at its end of life. Be aware that it is your responsibility to dispose-off e-waste in such a manner that no damage to human health and environment occur.

E-waste is generated from electronic and electrical appliances/components which have reached their end-of-life period or are no longer fit for their original intended use and are destined for recovery, recycling or disposal. E-waste when

disposed or recycled improperly, can cause severe environmental pollution and adversely affect the human body as they contain toxic chemicals. Please ensure that the electronic products that are unwanted, not working, and nearing or at the end-of-life are disposed-off only through authorized recycling or refurbishing points. Please contact your municipal waste management authority or your household waste disposal service for additional details.

This product and the components thereof conform to the provisions of hazardous substances specified under Rule 16 (1) and Rule 16(4) of E-waste (Management) Rules, 2022 [Chapter VII titled the Reduction in the Use of Hazardous Substances in the manufacture of electrical and electronic equipment and their components or consumables or parts or spares].

WARRANTY AND SERICE

1.We grant 1 year warranty on the product commencing from the date of purchase against defects in manufacturing, materials, and assembly.

2. Within the warranty period, we will correct any defects in materials or workmanship, either by repairing or replacing the complete appliance, as we may choose, free of charge. This warranty is valid to the original purchaser only.

3. For customer service related queries, please contact

us: 1800-419-2373 (available Monday to Saturday from 9.30 am to 6:00 pm expect national Holidays). For warranty detail, please visit the product page or call Customer service number.

THIS WARRANTY EXCLUDE, OR DOES NOT APPLY OR BECOME VOID IF:

1. Damage is cause by improper use, abuse or excessive use outside the intended purpose.

2. Normal wear or use as well as defects that have a negligible effects on the value or operation of the appliance.

3.Repairs or product modifications have been carried out by unauthorized organization or persons and if original Amazon Basics parts are not used.

4. Consequential damages (including but not limited to loss of data or loss of income), nor compensation for activities done by yourself.

5.The proof-of-purchase has been altered in any way or is made illegible.

6.The model number, serial number or production date code on the product has been altered, removed or made illegible.

7. The defect is caused by connecting peripherals, additional equipment or accessories other than those recommended in the user manual.